

PASHA Bank Turkey

Financial Institutions & Investor Relations Presentation

December 31, 2019

Content

PASHA Bank Turkey	2
Strategy	9
Ratings	11
PASHA Holding	12
PASHA Group Banks	13

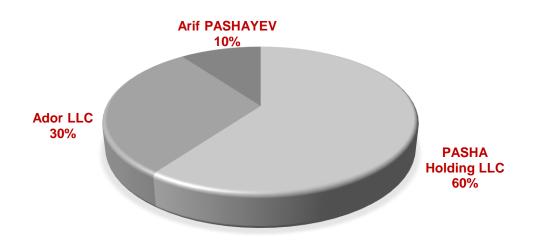
PASHA Bank Turkey



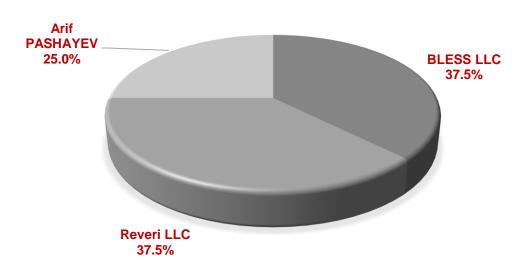
Shareholdership Structure

Title/Name	# of Shares	Amount (000' TRY)	Share (%)
PASHA Bank OJSC	254.795.121	254.795	50,96%
PASHA Holding LLC	245.000.000	245.000	49,00%
Other	204.879	205	0,04%
Total	500.000.000	500.000	100,00%

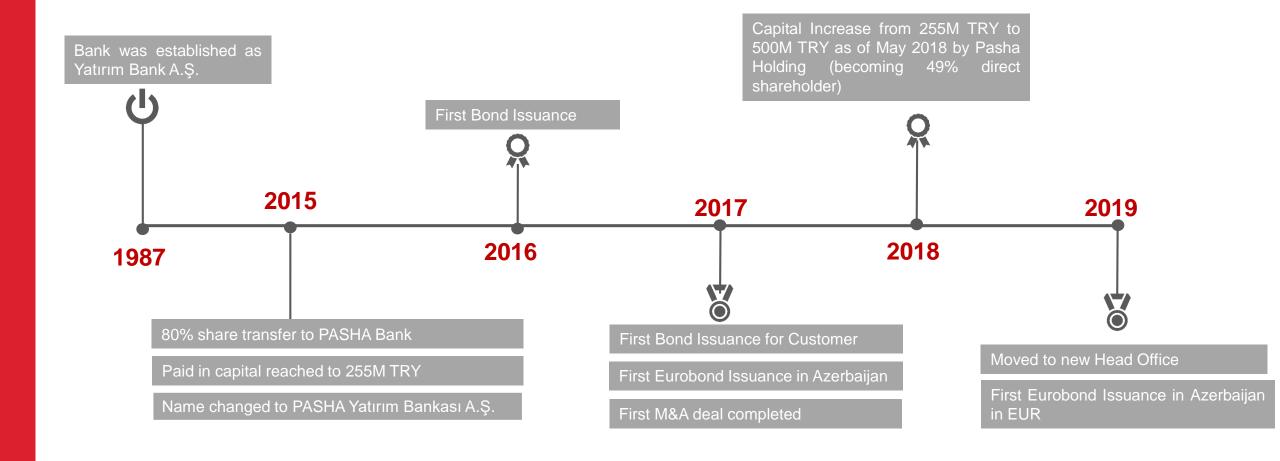
PASHA BANK OJSC



PASHA HOLDING LLC

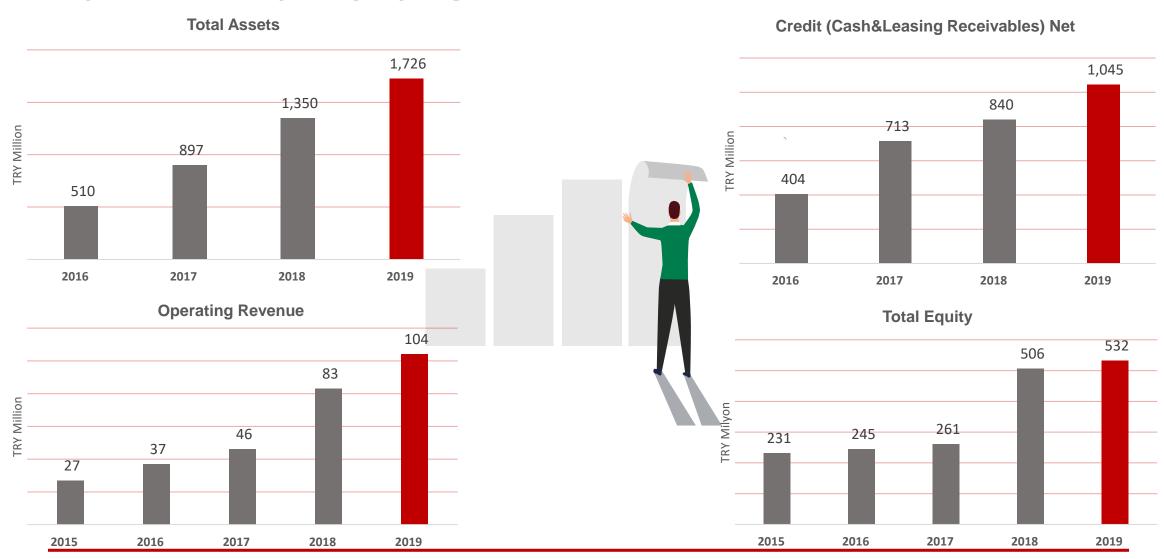


Milestones



Financial Institutions & Investor Relations

Main Financials

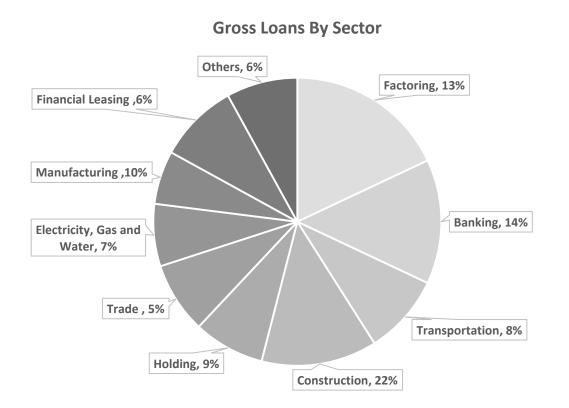


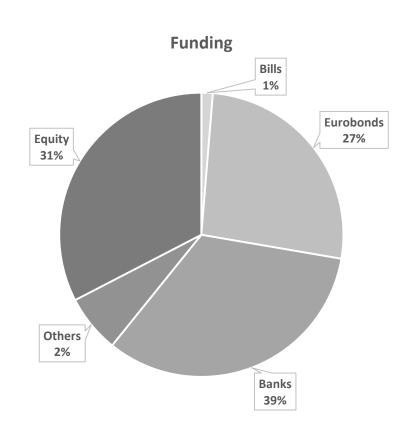
BS-P&L

Financials in '000 TRY	2016	2017	2018	2019
Cash & Cash Equivalents, Net	78,713	151,189	177,667	313,522
Cash Loans & Lease Receivables, Net	403,870	713,048	840,278	1,045,060
Investment Property	-	-	218,333	145,599
Total Assets	510,357	896,845	1,349,565	1,725,503
Borrowings	245,099	404,116	460,390	666,655
Debt Securities Issued, Net	-	181,741	318,492	475,964
Total Equity	244,658	260,607	505,657	531,610
Gross Operating Revenue	36,525	45,650	82,512	103,550
Net Income/(Loss)	14,005	16,008	(3,563)*	25,691

^{(*):} Includes TL 42,2 million Provision for Decrease in Value of Real Estate

Breakdown of Portfolios (2019)





Ratios

Main Ratios	2016	2017	2018	2019
Equity / Assets	48.0%	29.1%	37.5%	30.8%
ROAE	5.9%	6.3%	7.3%*	9.5%*
ROAA	3.4%	2.3%	2.6%*	2.2%*
Cost / Income	45.5%	48.2%	33%*	29.4%*
CAR	53.9%	31.4%	37.9%	32.0%
NPL	0%	0%	0.3%	3.2%
Cash Loans ,net / Total Assets	79.1%	79.5%	62.3%	60.6%

^{(*):} excluding investment property.

Facts & Strategy (2018-2020)

FACTS

- 500 million TRY Paid-in Capital
- Support of Shareholder
- Investment /Non-deposit taking bank
- Strong regional presence

- One of the highest Paid-in Capital among the Investment Banks.
- A well known brand in AZ & GE
- Support of PH & PBA in Funding and Trade Finance

STRATEGY

- Client focused solutions
- Energy, Construction, Tourism, Manufacturing, FI's
- Project Finance, Leasing, Forfaiting, and Trade Finance
- Syndications, Club Loans
- M&A, Advisory for AZ, TR, GE

- Has significant contribution to balance sheet and P&L
- PBT can build capabilities to have a right-to-win in the market within the strategic cycle
- Sector focus strategy enable PBT to create scale and relevance in specific areas
- Focus will help the bank establish itself and its brand within the selected sectors and sub-sectors

Funding Strategy (2018-2020)

CAPITAL ■ 500 million TRY Paid-in Capital TRY BOND ■ Up to 300 million TRY till 2020 **EUROBOND** ■ 125 million USD (80 million USD issued as of 31/12/2019) MM ■ 150 million TRY **SYNDICATION 8** ■ Up to USD 10 million until 2020 **CLUB LOANS**

Ratings



Corporate Governance Rating

JCR Eurasia Rating, has assigned PASHA Bank Turkey an overall compliance score of (9.11) with CMB Corporate Governance Principles along with a (Stable) outlook on June 21, 2019.

Credit Rating

Fitch Ratings has affirmed the National Long-Term Rating of Pasha Bank Turkey on December 20, 2019 at 'BBB+(tur)'. The Outlook is Stable.

PASHA Holding



PASHA Holding Group Ownership

PASHA Bank	60%
PASHA Insurance	100%
PASHA Travel	60%
PASHA Construction	60%
PASHA Life	100%
PASHA Development	100%
Absheron hotel group	100%
Kapital Bank	99.84%

PASHA Group Banks

PASHA BANK AZERBAIJAN in USD M	2018
Loans to Customers	790
Assets	2.770
Equity	265
P&L	45
ROAE	17%

PASHA BANK GEORGIA in USD M	2018
Loans to Customers	44
Assets	122
Equity	41
P&L	1
ROAE	3%



KAPITAL BANK AZERBAIJAN in USD M	2018
Loans to Customers	829
Assets	2.237
Equity	270
P&L	89
ROAE	36%

PASHA BANK TURKEY	2018
Loans to Customers	159
Assets	256
Equity	96
P&L	-1
ROAE	n.a.

Disclaimer

All kinds of tables, analyses, graphics, and other information and documents located in the presentation have been prepared only for information purposes by PASHA YATIRIM BANKASI A.Ş. without having received any benefits and their accuracy and content are not guaranteed. Therefore, it is recommended to verify the accuracy of information before using the information, opinions, analyses, and tables obtained from this presentation. PASHA YATIRIM BANKASI A.Ş. and the Bank's employees cannot be held responsible for any direct and / or indirect material and moral damages and costs to arise as well as the damages that third parties may suffer due to the transactions made on the basis of such tables, analyses, graphics, and other information.

PASHA YATIRIM BANKASI A.Ş. cannot be held liable for the errors, material or moral damages that may arise from the information and visual material contained in the contents of the presentation. All copyrights on the information and materials, registered trademarks, patents, intellectual and other property rights contained in the contents of the presentation, apart from the material owned by third parties, are reserved by PASHA YATIRIM BANKASI A.Ş.

Financial Institutions & Investor Relations

Tel: +90 212 705 8900

Email: fi@pashabank.com.tr

Treasury

Tel: +90 212 705 8900

Email: treasury@pashabank.com.tr

SWIFT: PAHATRISXXX BLOOMBERG: YATT

Thank you...

PASHA Bank Türkiye, Eski Büyükdere Caddesi Hümeyra Sokak No:2 PASHA Plaza, Kat:5 34415 Kağıthane, İstanbul +90 (212) 705 89 00 www.pashabank.com.tr